



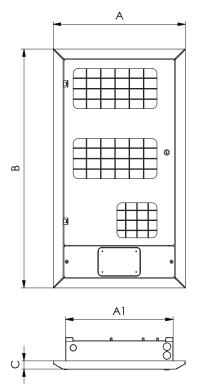
Integrated panel solutions (pression regulators groups and shut-off valves)

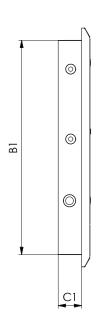
CABINETS

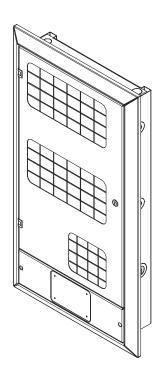
- ► Flush mounting cabinet for the installation of in-line pressure regulators (models PF-05xx-yyyy or PF-37xx-yyyy with integrated area block) e and ball valves for gas shut-off and monitoring of the status of service of the medical gas network distribution
- ▶ Plexiglass lockable transparent door, with breakable windows, for quick access to each line of gas/vacuum
- ► Integrated housing of alarm module
- ▶ Provision for connection to earth bonding hub
- ► Equipped with disposable panel for wall embedding
- ► Possibility of supplying assembled cabinet
- ► Facility to customize the cabinet in accordance with the client's requirements



DIMENSIONS







CODE	DIMENSIONS							PACKAGING		
	# VALVE SEATS	FINITE DIMENSIONS			EMBEDDED DIMENSIONS			2		
		Α	В	С	A1	B1	C1*		**	<u>&</u>
		mm	mm	mm	mm	mm	mm	type	cm	kg
CA-0501-3000	1 gas+vac	530	680	30	430	580	100 ± 5	box	57 x 72 x 18	12.
CA-0502-3000	2gas+vac	530	960	30	430	860	100 ± 5	box	57 x 100 x 18	17.
CA-0503-3000	3gas+vac	530	1240	30	430	1140	100 ± 5	box	57 x 128 x 18	22.
CA-0504-3000	4gas+vac	530	1520	30	430	1420	100 ± 5	box	57 x 156 x 18	26.

^{*} Recess depth, follow indicated tolerances

